User manual

Paediatric Liver waiting list

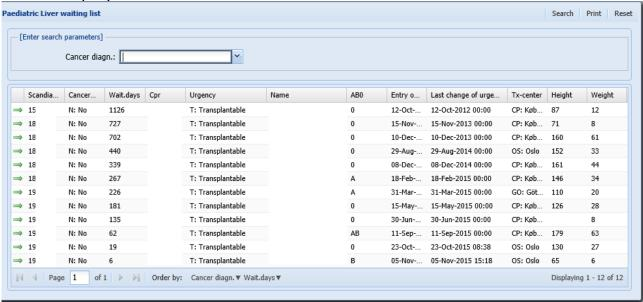
1. Enter the Paediatric Liver waiting list

Recipient -> Paediatric Liver waiting list



2. Paediatric Liver waiting list

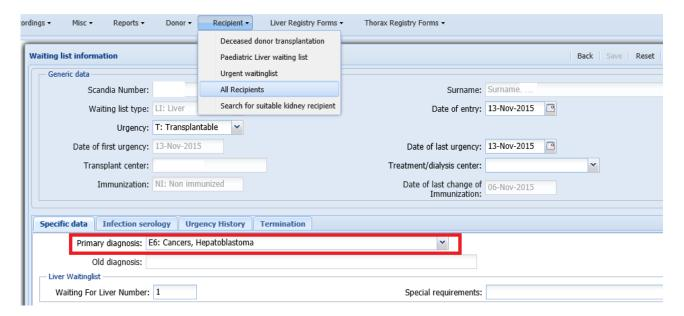
When you enter the menu all paediatric liver patients active on the waiting list will be displayed.



The list is default sorted so that recipients whom have cancer, thus highest priority according to the liver exchange rules, will be listed in top. Followed by listing of the waiting time since entry on the liver waiting list.

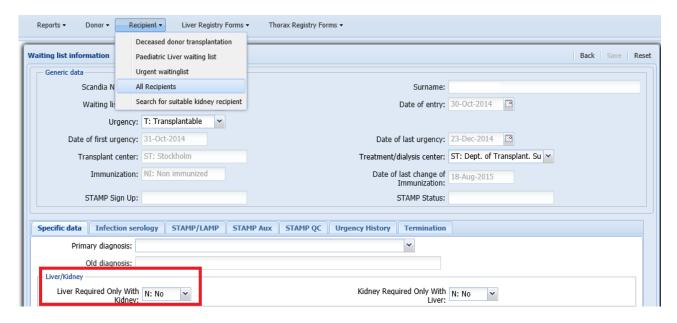
3. Diagnosis

Liver diagnosis must be registered on the current waiting list entry. If no diagnosis is set, it will be interpreted as Cancer diagnosed = No.



4. Waiting for combined Liver-kidney transplantation

When a paediatric recipient is waiting for a combined liver-kidney transplantation it is very important that you state on the waiting list if the recipient can use a liver without a kidney or not.



Liver required only with kidney: No -> The paediatric recipient will appear on the list

Liver required only with kidney: Yes -> The paediatric recipient will <u>not</u> appear on the list.

5. Print/save

If you wish to print/save the list, click on the 'Print' button and a pdf will be generated, which can be printed or saved.

