User manual Liver, lung and heart rotation log

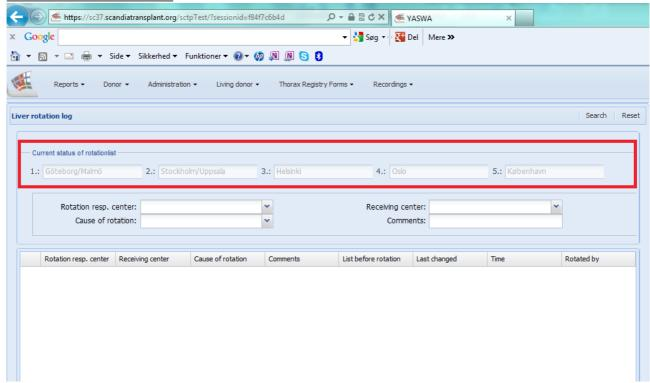
(Liver used as an example)

1. Enter the rotation log

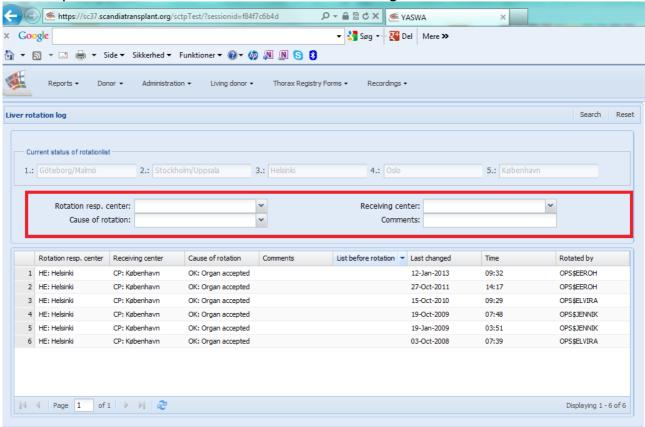
Enter the 'Liver rotation log' menu. https://sc37.scandiatransplant.org/sctpTest/?sessionid=f84f7c6b4d P → B B C × SWA x Google ▼ 🛂 Søg 🕶 🌉 Del 🛮 Mere ≫ 🔐 🔻 🔝 🔻 🖃 🖶 🔻 Side 🔻 Sikkerhed 🔻 Funktioner 🔻 🕡 🗸 🐧 🔊 🔕 Reports • Donor • Administration • Living donor • Thorax Registry Forms • Recordings • Liver rotation log Lung rotation log Search Reset Heart rotation log - Current status of rotationlist -2.: Stockholm/Uppsala 1.: Göteborg/Malmö 3.: Helsinki 4.: Oslo 5.: København Rotation resp. center: Receiving center: Cause of rotation: Comments: Rotation resp. center Receiving center List before rotation Last changed No data to display

When you enter the 'liver rotation log' you will find:

The current status



- The place to make a search in the rotation log

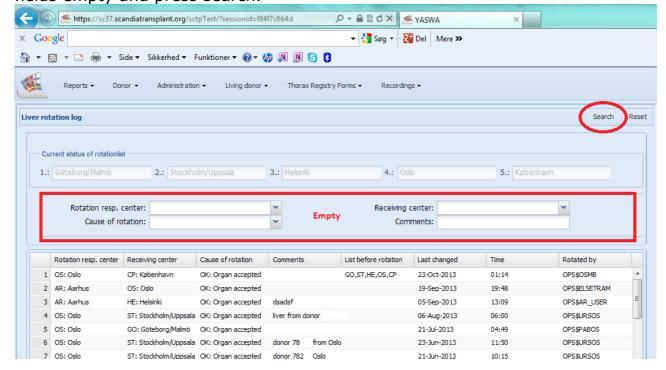


2. Search in the rotation log

All rotations

All the fields in the search screen are optional.

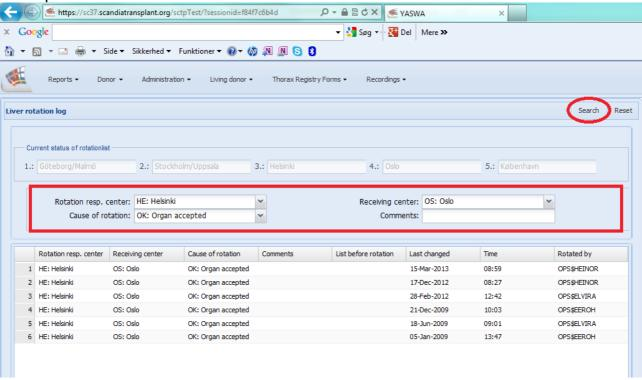
If you wish to see all rotations done on the current rotation list, you leave all fields empty and press search.



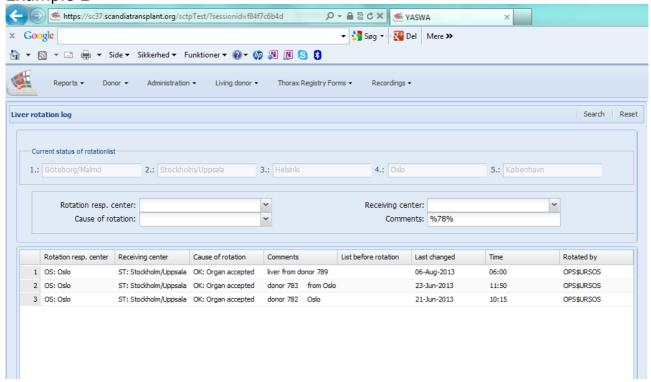
Selected rotations

If you wish to look at a specific set of data you can enter 1 to 4 of the optional search parameters





Example 2



3. View detalis on rotation

Click on the specific rotation you wish to view detailed information on

